



# XT-35M-DCL1 - Digital programmable relay with twilight sensor Manual



#### Mors Smitt B.V. Utrecht

#### © Copyright 2013

All rights reserved. Nothing from this edition may be multiplied, or made public in any form or manner, either electronically, mechanically, by photocopying, recording, or in any manner, without prior written consent from Mors Smitt B.V.


Mors Smitt B.V. reserves the right to change parts at any given moment, without prior or direct notification to the client. The contents of this user manual may also be changed without prior

No part of this publication may be seen as part of a contract for the equipment, unless specifically referenced and included in such contract.

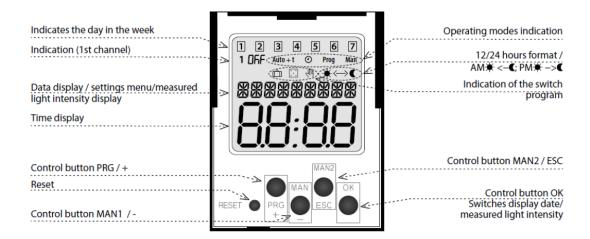
This user manual is compiled with all possible care, but Mors Smitt B.V. cannot accept any responsibility for possible errors in this user manual or any consequences resulting from that.



### **Description**



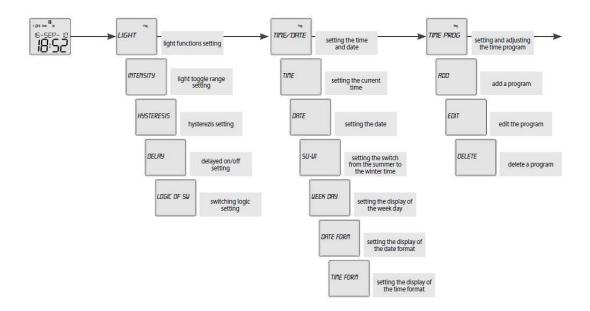
# **Display**

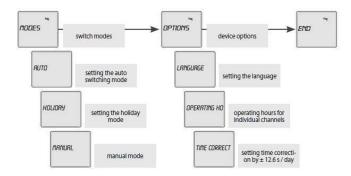


# Mode precedence

mode precedence	display	output mode
mode with the highest priority	ON / OFF 🖑	manual control
<b>&gt;&gt;</b>	0N / OFF 🕮	holiday mode
>	ON / OFF	time program Prog
	LIGHT	light

#### Menu overview





Device differs short and long button press. In the manual marked as: - short button press (<1s)

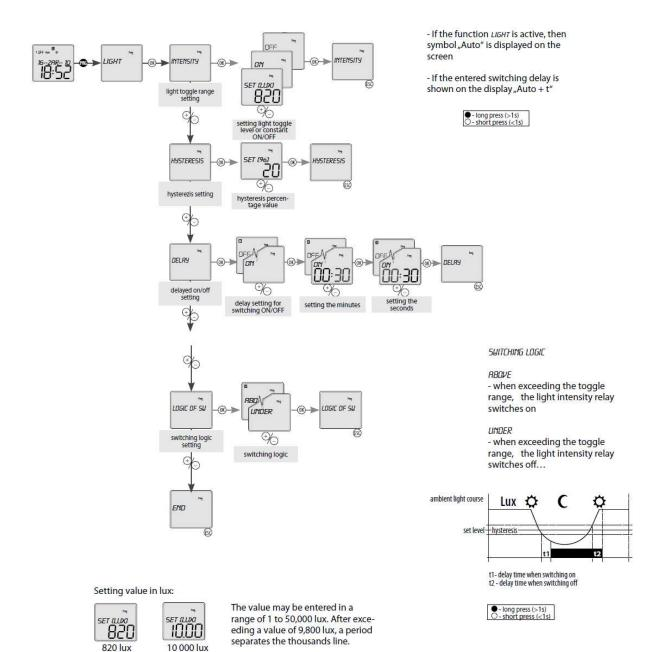
long button press (>1s)

After 30s of inactivity (from the last press of any button) will device automatically

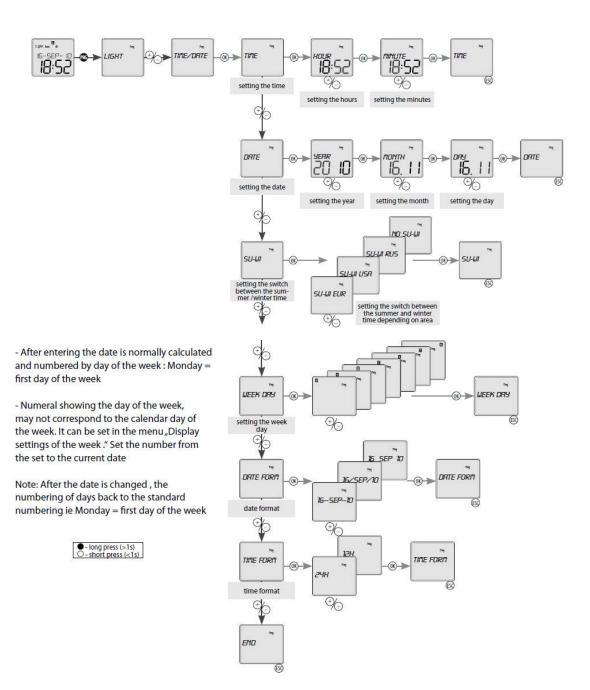
In the start screen, press \$ to toggle between displaying the date or light intensity. The measured value after exceeding 999 is measured in the hundreds of thousands by displaying the letter, k" at the end. A comma separates the thousands line.

	0	- entrance into programming menu
AGET OF THE SECOND	96	- browsing in menu
		- setting of values
POET OF THE PERSON DA	%	- quick shifting during setting of values
SCIT OF THE STATE	(a)	- entrance into required menu
		- confirmation
		- switch. between display
0 HAN 0 SE	B	- one level up
To		- a step back
WEST OF THE PARTY	89	- back to the starting menu

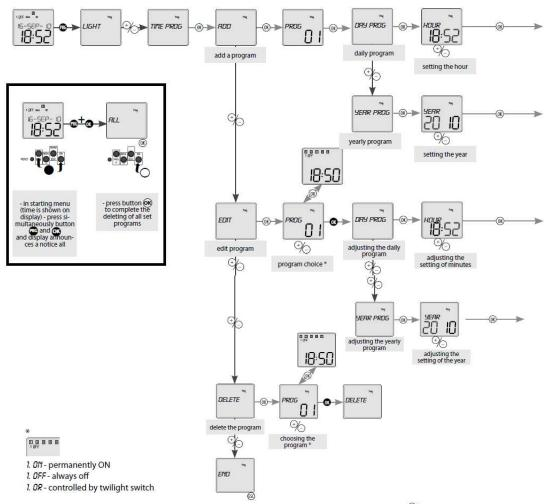
# **Light functions setting**



## Date and time setting



## **Time program**

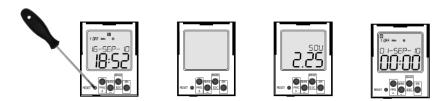


By shortly pressing @, you can toggle between the program number and the display of its settings. Use to toggle preset programs. By holding 👁 you can proceed with the required step - CHRNGE / DELETE. If you do not want to proceed, press 🌚 to go to the main settings without any change.

If the program memory is full, you will see FULL on the display.

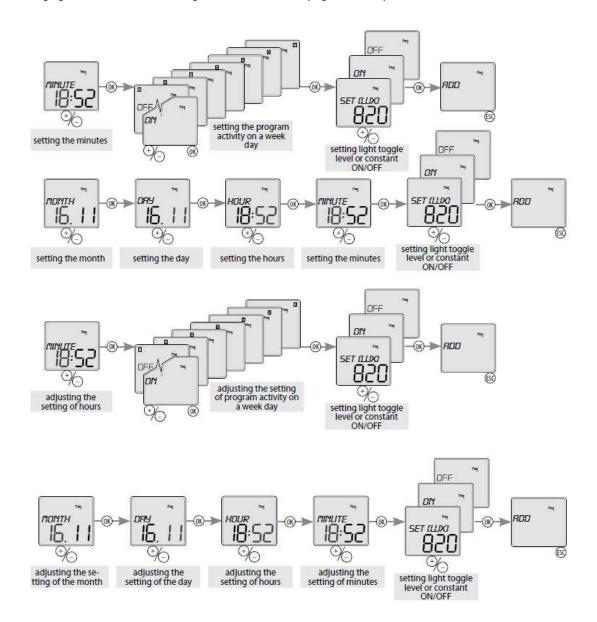
If the programs memory is empty and you want to change or erase a program, the display will read EFIPTY

#### Reset

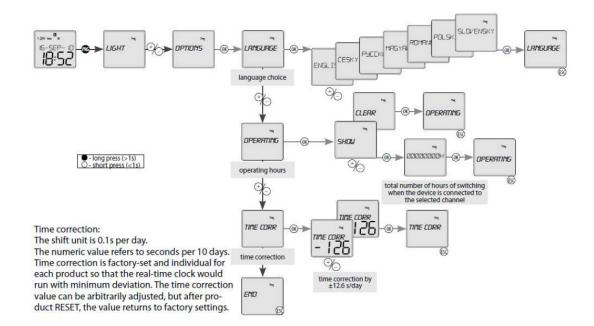


Performed by shortly pressing the hidden RESET button with a blunt-pointed object (e.g. a pencil or screw-driver with a diameter of at

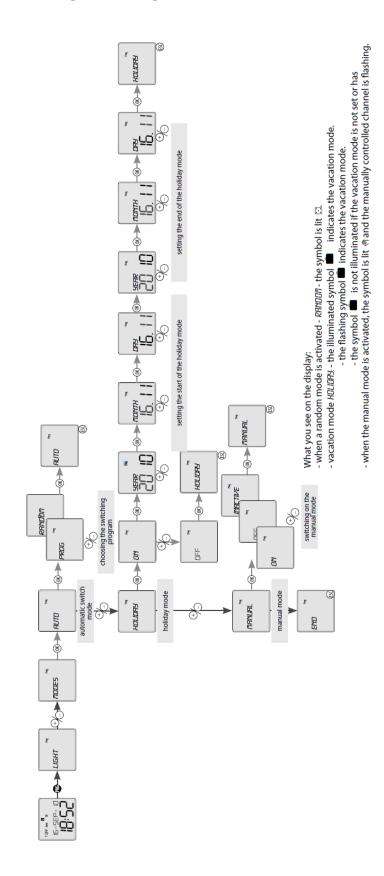
The type of device and software version will be displayed for 1 second, then the device will enter default mode. This means that the language is set to EN, all data is zeroed (light function, time/date, user programs, device options function).



# **Setting options**



# **Setting switching modes**







#### Mors Smitt B.V.

Vrieslantlaan 6 3526 AA Utrecht

Postbus 7023 3502 KA Utrecht The Netherlands

T +31 (0)30 288 13 11
F +31 (0)30 289 88 16
E sales.msbv@nwabtec.coml
I www.morssmitt.com

Edition 001

Art.no. 562001028

MAN-XT-35M-DCL1 V1.0

Date 11-06-2013

